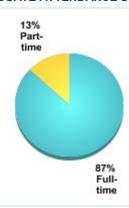
ALL 2021		TOTAL EN	NROLL	MENT						2,237
Indergraduate enrollment										1,662
Undergraduate transfer-in	enrollment									245
Graduate enrollment										575
UNDERGRAD	UATE ATTENDA	NCE STATU	JS			UNDER	GRADUA	TE STUDE	NT GEND	ER
30% Part- time		70% Full- time				63% Fema			37% Male	e
			GRADU	ATE RACI	E/ETHNI	CITY				
400										
100										
	6% 1%	12%	16%	0%	42%	0%	17%	5%		
0	American Asian Indian or	, <mark></mark>	16% Hispanic/Latino	Native Hawalian	42% White	Two or more	Race/ ethnicity	Non- resident		
0	American Asian	Black or African American	Hispanic/	Native	White	Two or more races	Race/ ethnicity unknown	Non-	ESIDENCE	
0	American Asian Indian or Alaska	Black or African American	Hispanic/	Native Hawalian	White	Two or more races	Race/ ethnicity unknown	Non- resident allen	ESIDENCE	=
UNDERGRAD	American Asian Indian or Alaska	Black or African American	Hispanic/	Native Hawalian	White	Two or more races	Race/ ethnicity unknown	Non- resident allen	ESIDENCE	=
UNDERGRAD	American Indian or Alaska DUATE STUDENT	Black or African American	Hispanic/	Native Hawalian	White	Two or more races DERGRAI	Race/ ethnicity unknown	Non- resident allen	ESIDENCE	Ε

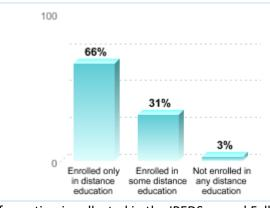
Residence data are reported for first-time degree/certificate-seeking undergraduates, Fall 2020.

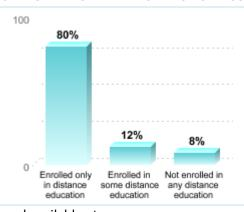
GRADUATE ATTENDANCE STATUS



UNDERGRADUATE DISTANCE EDUCATION STATUS

GRADUATE DISTANCE EDUCATION STATUS





This information is collected in the IPEDS annual Fall Enrollment Survey and available at https://nces.ed.gov/collegenavigator/?q=mid-america&s=all&id=245953#enrolmt